Tips to Create Your Yell



Event

Collaborate

Gatheragroupofpeoplewhoare interestedinhelpingyouandthathave amixtureofskillsthatwillhelpwith puttingonanevent.

Peoplelikefriends,family,school groups,teachers,localyouthworkers, sportscoachesandcommunityleaders areagoodstart.

Havingsomelocalexpertsactas mentorscanbehelpfulifyouneed specificexpertise.

Event ideas:

Fundraiser for a local organisation

Open mic event for local youth artists

Competitions: art, film, songwriting, poetry

Mural painting Fun/


Fun/Run/Walk event

Amazing Race competition

Quiz night

MasterChef: Youth Edition

Steps



#1

Develop

What'sthenameof yourproject?

Whatwouldyou liketoachieve?

Whodoyouwantthis eventtobenefit?



#2

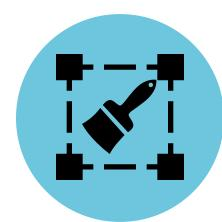
Plan

Howwillyouachievethis?

Puttogetheratasklist andbudget.

Whatresearchcanyou doaboutothersimilar events?

Whatisyour timeframe?




#3

Design

Drawyourideasout-a blueprintfortheday.

Arethereanyother collaboratorsthatcan supportyouinthelead-uporattheevent?

Areyoudesigningany resources?



#4

Promote

Whowouldyou liketoattend?

Whowouldyou liketoinvite?

Whoisyour targetaudience?



Congratulations!

Yourplanisinaction!Wearesuperexcitedtohearallaboutit! Remembertokeepusintheloopbycontactingusat youthweek@arataiohi.org.nzoronlineat Facebook@YouthWeekor Twitter@YouthWeek.